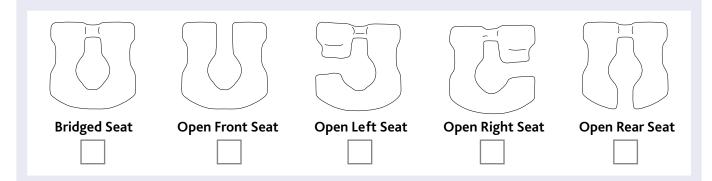


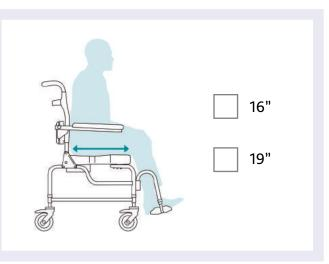
Frame Requirement



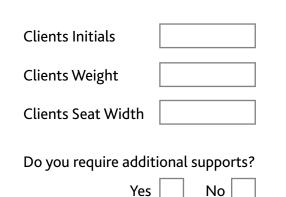
Seat Design



Seat Depth



Additional Details



12402 JULY2022

Care Equipment Excellence

01634 813388 hello@wealdenrehab.com